

High Schools

2018 Parent Climate Survey Spring 2018



Report created by Panorama Education



Summary

Topic Description	Results	Compa	Comparison	
Communication with school	83% 0 since last survey	88%	Washoe County School District	
Family Efficacy How confident families are with regard to key parenting skills.	68%	74%	Washoe County School District	
Learning Behaviors Families' perceptions of their child's learning-related behaviors.	58%	61%	Washoe County School District	
Overall quality	73% •4 since last survey	80%	Washoe County School District	
Physical safety	85% 3 since last survey	89%	Washoe County School District	
Quality education	82% 1 since last survey	86%	Washoe County School District	
Relationships/ respect	82% -3 since last survey	88%	Washoe County School District	
School Fit Families' perceptions of how well a school matches their child's developmental needs.	57 %	65%	Washoe County School District	



School leadership	83% ▲3 since last survey	89%	Washoe County School District
Supportive place	78% ▲2 since last survey	85%	Washoe County School District
Transportation	85% •2 since last survey	86%	Washoe County School District

1,835 responses



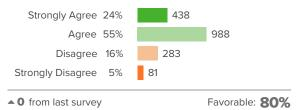
Communication with school



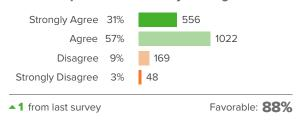
District average: **88%** Washoe County School District

How did people respond?

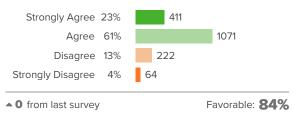
Q.1: I am kept informed about my child's ongoing learning and progress.



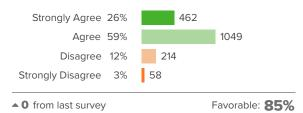
Q.2: I am kept informed about my child's grades.



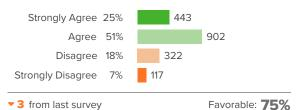
Q.3: My child's teacher(s) are available to discuss my child's learning needs with me.



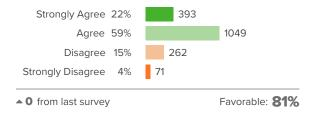
Q.4: I am kept informed about my child's behavior.



Q.5: I am provided sufficient notice about activities like tutoring, after school programs, student performances, parent workshops, and other events.



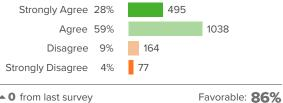
Q.6: I am satisfied with the opportunities for me to be involved in my child's school.



Page 4 of 25 | This report was created on Monday, July 02, 2018

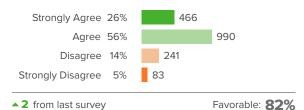


Q.7: Teachers at my child's school update grades and assignments on the Infinite Campus Parent Portal at least twice a month.



▲ 0 from last survey

Q.8: Overall, I am satisfied with the communication between this school and me.





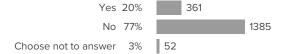
Demographics



Q.1: Do you have internet access at home?

1745	' %	Yes
30	2%	No
27	2%	Choose not to answer

Q.3: Is your child receiving Special Education services, including gifted and talented?



Q.2: Does your child have internet access at home?

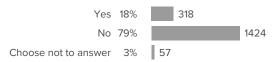
Yes	97%		1744
No	2%	28	
Choose not to answer	2%	29	

Q.4: Is your child receiving English Language Learner (ELL) services?

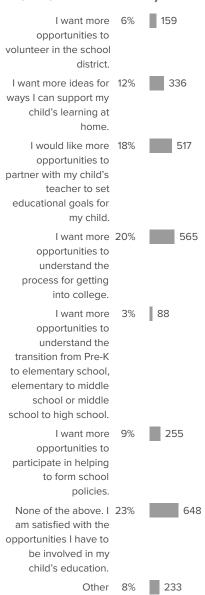
	67	4%	Yes
1681		93%	No
	55	3%	Choose not to answer



Q.5: Are you a district employee?

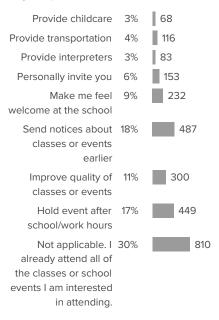


Q.6: How could your child's school do a better job of partnering with you in your child's education? (Please SELECT ALL THAT APPLY)

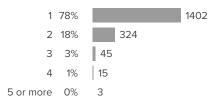




Q.7: What can your child's school do to help make it easier to attend classes or events that might interest you? (Please SELECT ALL THAT APPLY)



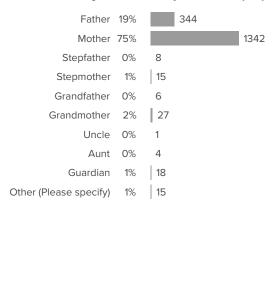
Q.8: How many children do you have attending this school?



Q.9: What grade is your child currently in at this school? (Please select only ONE)

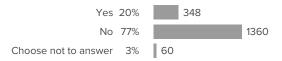
Pre-Kindergarten	0%	7		
Kindergarten	0%	1		
1st Grade	0%	2		
2nd Grade	0%	1		
3rd Grade	0%	2		
4th Grade	0%	1		
5th Grade	0%	2		
6th Grade	0%	2		
7th Grade	0%	5		
8th Grade	1%	11		
9th Grade	28%			505
10th Grade	27%			481
11th Grade	27%			473
12th Grade	16%		28	36

Q.10: What is your relationship to the child(ren)?

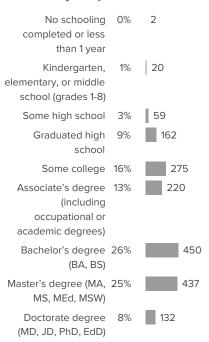




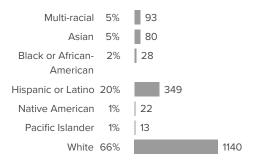
Q.11: Does your child receive free or reduced price lunch?



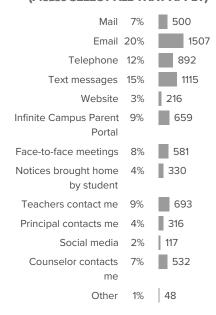
Q.12: What is the highest level of education any member of your household has obtained? (Please select only ONE)



Q.13: What is your race or ethnicity? (Please select only ONE.)

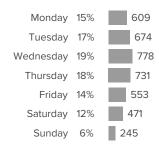


Q.14: What are the best ways for the school to communicate with you about your child's education? (Please SELECT ALL THAT APPLY)

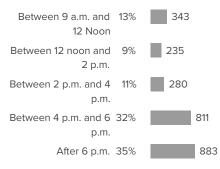




Q.15: What is the best day of the week for you to attend school workshops or events? (Please SELECT ALL THAT APPLY)



Q.16: What is the best time of day for you to attend school workshops or events? (Please SELECT ALL THAT APPLY)







Family Efficacy

Your average

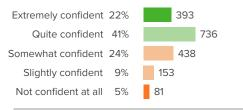
68%

1,835 responses

District average: **74%** Washoe County School District

How did people respond?

Q.1: How confident are you that you can help your child develop good friendships?



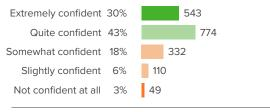
Favorable: 63%

Q.2: How confident are you in your ability to make choices about your child's schooling?



Favorable: 76%

Q.3: How confident are you that you can motivate your child to try hard in school?



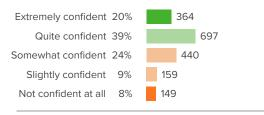
Favorable: 73%

Q.4: How confident are you in your ability to connect with other parents?



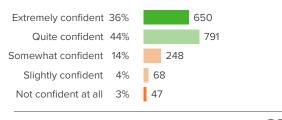
Favorable: 51%

Q.5: How confident are you in your ability to make sure your child's school meets your child's learning needs?



Favorable: 59%

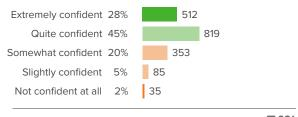
Q.6: How confident are you in your ability to support your child's learning at home?



Favorable: 80%



Q.7: How confident are you in your ability to help your child deal with his/her emotions appropriately?



Favorable: 74%





Learning Behaviors

Your average

58%

1,835 responses

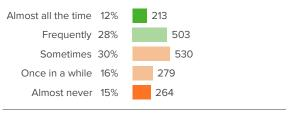
District average:

61%

Washoe County School District

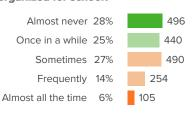
How did people respond?

Q.1: How often does your child read for fun?



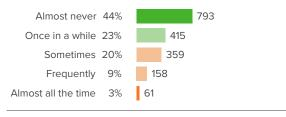
Favorable: 40%

Q.2: How often does your child struggle to get organized for school?



Favorable: **52%**

Q.3: How often does your child give up on learning activities that s/he finds hard?



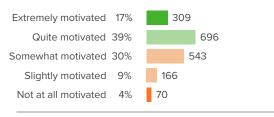
Favorable: **68%**

Q.4: How much effort does your child put into school-related tasks?



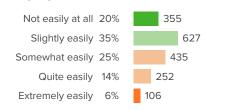
Favorable: 66%

Q.5: How motivated is your child to learn the topics covered in class?



Favorable: 56%

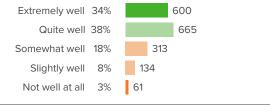
Q.6: When working on school activities at home, how easily is your child distracted?



Favorable: **55%**

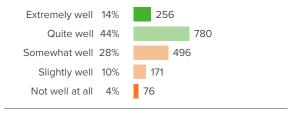


Q.7: On average, how well does your child work independently on learning activities at home?



Favorable: 71%

Q.8: In general, how well does your child learn from feedback about his/her work?



Favorable: 58%



Overall quality

Your average Change
73%

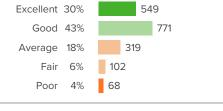
1,835 responses since last survey

District average:

80% Washoe County School District

How did people respond?

Q.1: How would you rate the quality of education your child's school has provided this year?



▲ **4** from last survey Favorable: **73%**

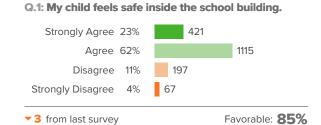


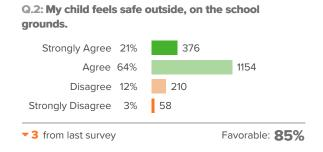
Physical safety



District average: 89% Washoe County School District

How did people respond?





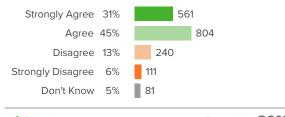


Quality education



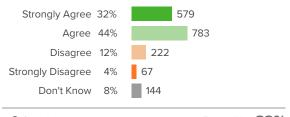
How did people respond? ____

Q.1: My child is receiving the kind of instruction that is appropriate for his or her abilities.



▲1 from last survey Favorable: **80%**

Q.2: My child's teacher(s) set high expectations for my child's individual learning.



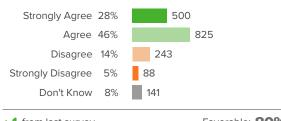
▲ 0 from last survey

District average:

Favorable: 82%

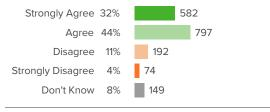
86% Washoe County School District

Q.3: My child's teacher(s) provide my child with all of the accommodations needed to do well in his or her classes.



▲1 from last survey Favorable: 80%

Q.4: If my child needs extra help, the teacher(s) are available.



▲ 2 from last survey

Favorable: 84%



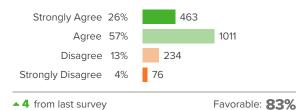
88% Washoe County School District

Relationships/ respect



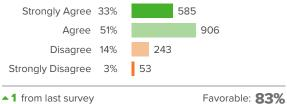
How did people respond?

Q.1: Staff at my child's school really care about my child.

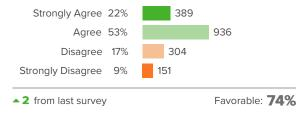


Q.2: My child has at least one staff member at the school in whom they can confide.

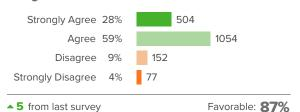
District average:



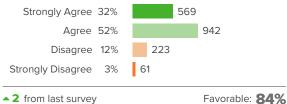
Q.3: The rules and expectations for behavior are the same for every student at my child's school.



Q.4: My child is treated fairly by all teachers and staff, no matter his or her race, cultural, or family background.



Q.5: I have at least one staff member I can contact when I want to discuss my child's education.





School Fit

Your average

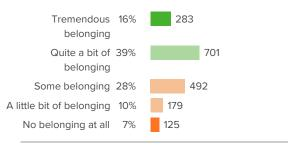
57%

1,835 responses

District average: **65%** Washoe County School District

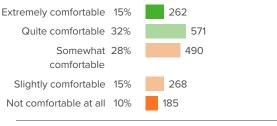
How did people respond?

Q.1: How much of a sense of belonging does your child feel at his/her school?



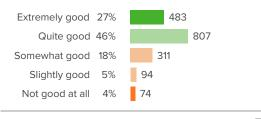
Favorable: 55%

Q.2: How comfortable is your child in asking for help from school adults?



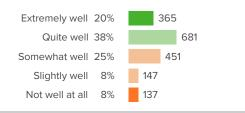
Favorable: 47%

Q.3: Given your child's cultural background, how good a fit is his/her school?



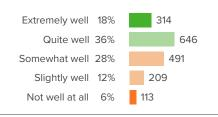
Favorable: 73%

Q.4: How well do you feel your child's school is preparing him/her for his/her next academic year?



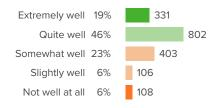
Favorable: 59%

Q.5: How well do the activities offered at your child's school match his/her interests?



Favorable: 54%

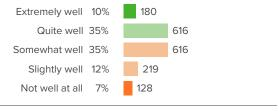
Q.6: At your child's school, how well does the overall approach to discipline work for your child?



Favorable: **65%**



Q.7: How well do the teaching styles of your child's teachers match your child's learning style?



Favorable: 45%





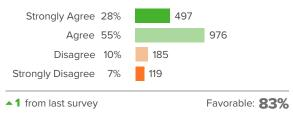
School leadership



District average: 89% Washoe County School District

How did people respond?

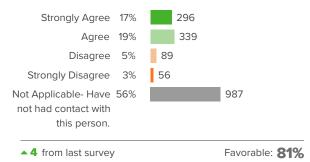
Q.1: The principal makes decisions that are in the best interest of all the children at this school.



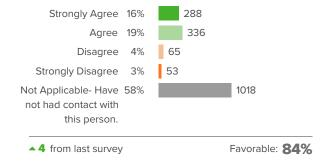
Q.2: Have you had an issue or concern to discuss with the principal or assistant principal this year?



Q.3: When I have had an issue or concern to discuss with the principal or assistant principal...He or she was available to talk to me.



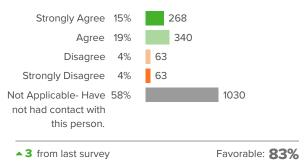
Q.4: When I have had an issue or concern to discuss with the principal or assistant principal...He or she was courteous and listened to my concerns.



Page 21 of 25 | This report was created on Monday, July 02, 2018



Q.5: When I have had an issue or concern to discuss with the principal or assistant principal...He or she responded to my concerns in a professional manner, whether or not he or she agreed with me.





Supportive place

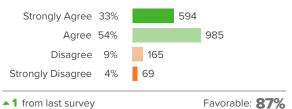
Your average Change
78%

1,835 responses since last survey

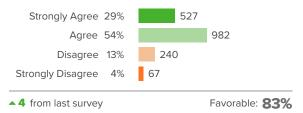
District average: **85%** Washoe County School District

How did people respond?

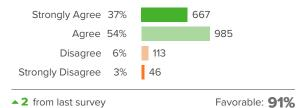
Q.1: School employees make me feel welcome at my child's school.



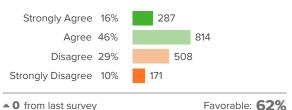
Q.2: If I need help or have a question, I know whom to talk to at this school.



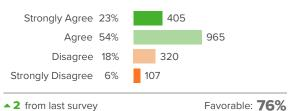
Q.3: School employees are polite to me at this school.



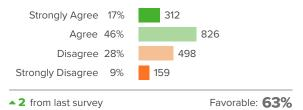
Q.4: The teacher and I work together to create goals for my child.



Q.5: I have an opportunity to participate in important educational decisions about my child.

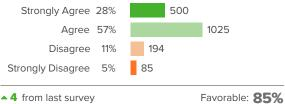


 $\ensuremath{\mathbb{Q}}.6$: My child's school seeks parent input about how to make the school better.





Q.7: School employees provide quality customer service at this school.



▲ 4 from last survey



Transportation



District average: **86%** Washoe County School District

How did people respond?

Q.1: I am satisfied with the drop-off/pick-up procedures at my child's school.

